

# GCL-P6/60

HIGH EFFICIENCY
MULTICRYSTALLINE MODULE

GCL-P6/60 260-275 Watt

**275**<sup>w</sup>

MAXIMUM POWER OUTPUT

16.9<sup>%</sup>

MAXIMUM MODULE EFFICIENCY

 $0 \sim +5^{\text{w}}$ 

**POWER OUTPUT GUARANTEE** 

## Trust GCL to Deliver Reliable Performance Over Time

- World- class manufacturer of crystalline silicon photovoltaic modules
- Fully automatic facility and world-class technology
- Rigorous quality control to meet the highest standard:
   ISO9001:2008, ISO 14001: 2004 and OHSAS: 18001 2007
- Tested for harsh environments (salt mist, ammonia corrosion and sand blowing test: IEC 61701, IEC 62716, DIN EN 60068-2-68)
- Long term reliability tests
- 2\*100% EL inspection ensuring defect-free modules

### LINEAR PERFORMANCE WARRANTY

10 Years Product Warranty

25 Years Linear Power Warranty





High conversion efficiency due to top quality wafer and advanced cell technology



Selected encapsulating material and stringent production process control ensure product highly PID resistant and snail trails free



Passed sand blowing test, salt mist test and ammonia test; flexible for harsh environments



Optimized system performance by module level current sorting



Special cell process ensures great performance in low irradiance environment



Additional yield and easy maintenance with high transparent self-cleaning glass

Additional insurance backed by Swiss RE



















ELECTRICAL SPECIFICATION (STC)					
TYPE (STC)		GCL-P6/60 260	GCL-P6/60 265	GCL-P6/60 270	GCL-P6/60 275
Maximum Power P	max (W)	260	265	270	275
Maximum Power Voltage	Vm(V)	30.8	31	31.2	31.4
Maximum Power Current	Im(A)	8.44	8.55	8.65	8.76
Open Circuit Voltage	Voc(V)	37.9	38.1	38.3	38.5
Short Circuit Current	Isc(A)	9.09	9.2	9.29	9.38
Module Efficiency	(%)	16.0	16.3	16.6	16.9
Power Output Tolerance	Pm(W)		0~	+5	

Values at Standard Test Conditions STC (Air Mass AM1.5, Irradiance 1000W/m², Cell Temperature 25°C).

ELECTRICAL DATA (NOCT)					
Maximum Power P	max (W)	190.02	193.91	197.82	200.36
Maximum Power Voltage	Vm(V)	27.7	27.9	28.1	28.3
Maximum Power Current	Im(A)	6.86	6.95	7.04	7.08
Open Circuit Voltage	Voc(V)	35.3	35.5	35.7	35.9
Short Circuit Current	Isc(A)	7.37	7.45	7.55	7.62

NOCT: Irradiance at 800W/m², Ambient Temperature 20°C, Wind Speed 1m/s.

	MECHANICAL DATA
Solar Cells	Poly 156.75×156.75mm (6 inches)
Cell Orientation	60 Cells (6×10)
Module Dimensions	1640×992×35mm (64.56 × 39.05 × 1.38 inches)
Weight	18.1kg
Glass	High transparency solar glass 3.2mm (0.13 inches)
Backsheet	White
Frame	Silver, anodized aluminium alloy
J-Box	IP68 Rated
Cables	4.0mm² (0.006 inches²), 900mm (35.4 inches)
Connector	Original MC4 or Compatible
Wind Load/ Snow Load	4000Pa/6000Pa*

<sup>\*</sup>For more details please check the installation manual of GCLSI

TEMPERATURE RAT	INGS
Nominal Operating Cell Temperature (NOCT)	45±2°C
Temperature Coefficient of P <sub>MAX</sub>	-0.41%/°C
Temperature Coefficient of V <sub>∞</sub>	-0.32%/°C
Temperature Coefficient of Isc	+0.055%/°C

WARRANTY	h
10 years Product Workmanship Warranty	
25 years Linear Power Warranty	
llance refer to GCL standard warranty for details)	

(Please refer to GCL standard warranty for details)

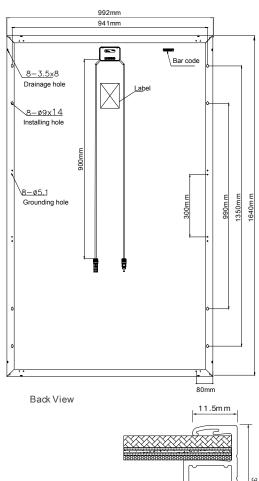
MAXIMUM RATINGS			
Operational Temperature	-40~+85°C		
Maximum System Voltage	1000V DC(IEC)		
Max Series Fuse Rating	15A		

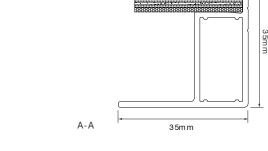


Modules per 40'HD container: 840 pieces

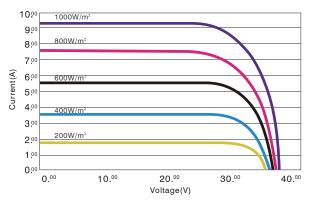
Modules per box: 30 pieces

#### MODULE DIMENSION





### I-V CURVES OF MODULE(270W)



Excellent performance under weak light conditions: at an irradiation intensity of 200W/m $^3$ W/m(AM 1.5, 25  $^\circ$ C), 96.5% or higher of the STC eciency (1000 W/m $^3$ ) is achieved

